

Gordon State College

Affordable Materials Grants Data as of Spring 2023



Total Cumulative Savings

\$286,789.05

Annual Savings, All Projects Implemented

11,569

Total Students Affected

Annual Students, All Projects Implemented

2,435

24 Total Student Savings USG Rank 20

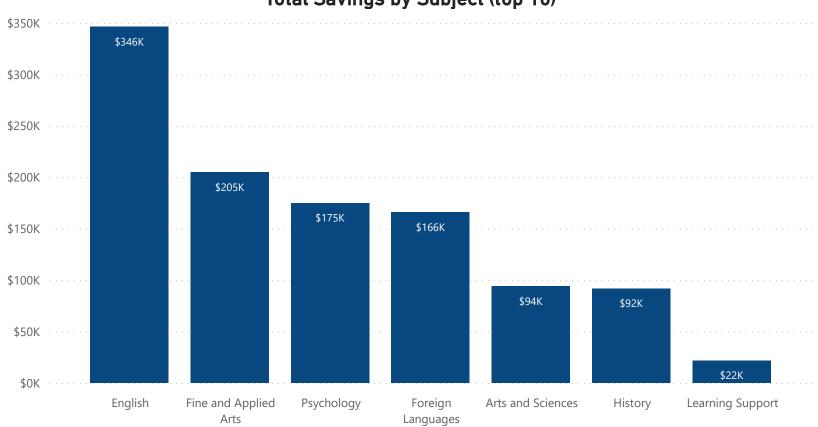
Total Students Affected USG Rank

\$107,300

Grant Funds Awarded

9

Number of Grants Awarded



Total Savings by Subject (top 10)



Gordon State College

No-Cost and Low-Cost Attributes, Spring/Summer/Fall 2022

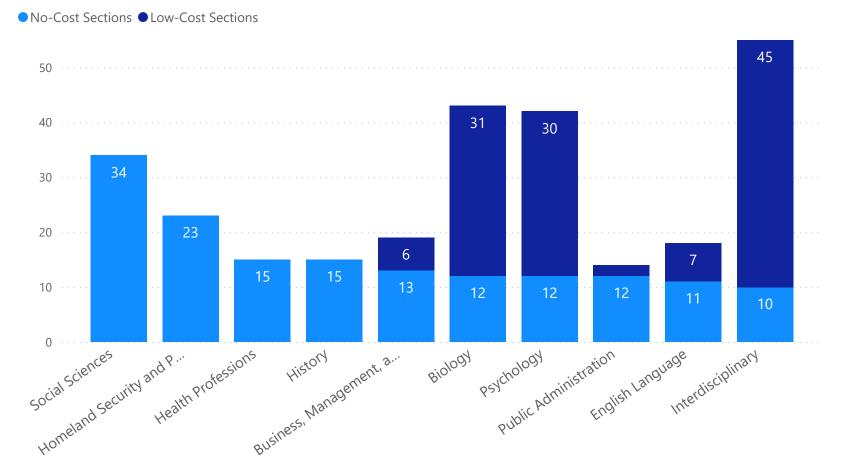
125 Low-Cost Sections

180 No-Cost Sections **11.39%** Low-Cost Section %

16.41% No-Cost Section %

305 Total No-Cost & Low-Cost Sections 27.80% No-Cost & Low-Cost Section %

No-Cost and Low-Cost Sections by Subject, Top 10, Spring/Summer/Fall 2022



Excludes eCore sections. System-wide section averages: 9.69% No-Cost, 3.15% Low-Cost, 12.8% Low + No-Cost. Due to some institutions still working through their local reporting workflows, designator data may be incomplete or inaccurate.



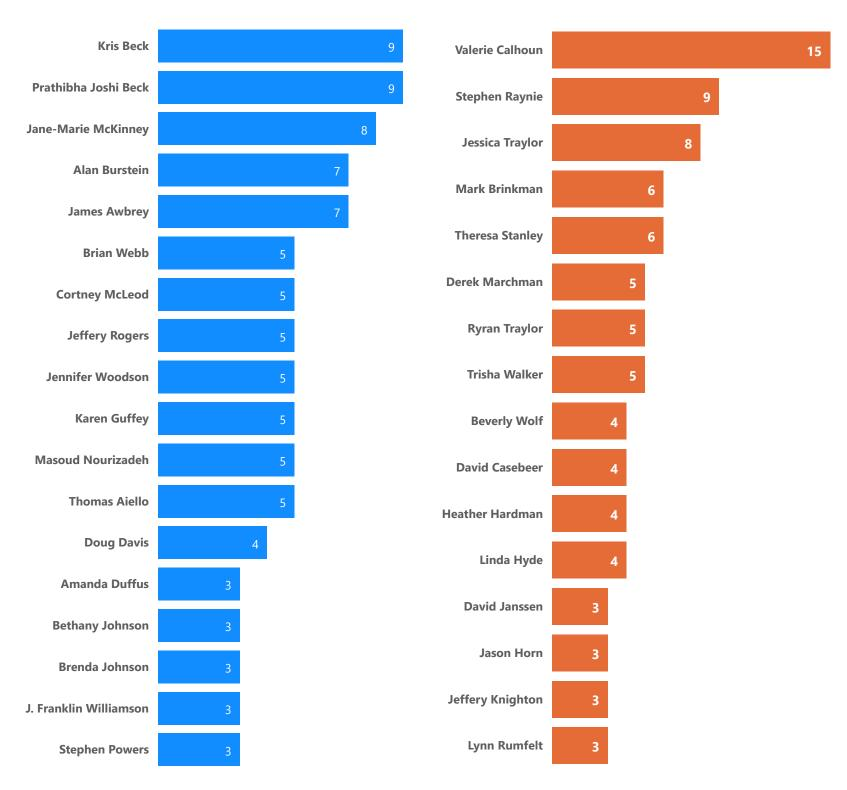
Gordon State College

2022 Top Faculty Adopters of No-Cost and Low-Cost Materials

Top No-Cost Adopters (Course Sections)

Top Low-Cost Adopters

(Course Sections)



Data from No-Cost and Low-Cost Indicators in Spring, Summer, and Fall 2022. Excludes eCore sections. Due to some institutions still working through their local reporting workflows, designator data may be incomplete or inaccurate.